# TEXAS TIMBER PRICE TRENDS



### BIMONTHLY MARKET REPORT VOL. 22 NO. 2

March/April 2004



### TEXAS TIMBER PRICE TRENDS

### WHAT IS THE PURPOSE OF THIS REPORT?

Texas Timber Price Trends is a bi-monthly publication reporting average prices paid for standing timber, commonly called the "stumpage price," for the two months listed in the report. Its purpose is to provide timely information concerning timber market conditions in order to improve decision making and foster fair transactions that benefit both buyer and seller and encourage conservation of the timber resource. Market information is particularly important to nonindustrial private landowners who are only infrequent participants in this complex market.

### WHERE DOES THE DATA COME FROM?

Average stumpage prices published in this report are calculated from actual timber sales as reported by as many as 60 cooperators active in the East Texas timber market. Reporters include forest product companies, logging contractors, consulting foresters, non-industrial landowners, financial institutions, and federal agencies. Research has shown that a diversity of reporters tends to reduce bias and improve the reliability of the price estimates.

### **HOW ARE AVERAGE PRICES CALCULATED?**

The calculation of average prices weighs each sale by the volume sold. This is done to filter out the effect that the size of the sale has on the price paid, thus providing a more consistent and meaningful average. The result is that the average price reported is the average price paid per unit of volume, NOT per the average timber sale.

The price per ton for each product category is calculated from the price per ton as reported or using a specific conversion factor for each sale provided by the reporters. When a specific conversion factor for each sale is not available, an average conversion factor listed on page 8 is used instead. Readers should note that volume to weight conversions vary depending on the average diameter of the logs in the sale.

### **HOW CAN I USE THIS REPORT?**

This report is intended to serve only as a guide to general price levels. Individuals interested in selling timber can use this report to monitor market trends and get a general idea of what their timber is worth. However, it should not be used to judge the fair market value of a specific timber sale. The price paid for a specific stand of timber will vary considerably due to such factors as: size, species, and quality of timber; total volume and volume per acre; logging conditions; distance to the mill; end product of manufacture; and current demand and local competition for timber. Additionally, timber markets often change rapidly and therefore past prices are not necessarily a reflection of current market prices. We strongly recommend the use of a competitive bidding process as the ultimate determinant of market price for any specific tract of timber.

### COMMENTS

### Prices Moved Up Higher for March-April 04

The average stumpage prices of all products, except hardwood pulpwood, went up from the Jan.-Feb. period. Pine sawlog price increased by \$1.08/ton for the East Texas region as a whole, to \$39.27/ton (\$310.77/MBF). For northeast region, pine sawlog price averaged \$41.33/ton (\$295.93/MBF), almost the same as the previous two-month period. Price for the southeast region rose from \$34.7/ton (\$308.28/MBF) to \$38.21/ton (\$319.68/MBF), a 10% increase.

The pine pulpwood market has greatly improved for the March-April period, especially in northeast region. Stumpage prices for pine pulpwood in East Texas jumped up by 17.57% from the previous two-month period, from \$6.02/ton (\$16.24/cord) to \$7.56/ton (\$20.09/cord). In northeast region, the pulpwood market was strong and stumpage prices surged by \$1.07/ton to \$7.86/ton (\$20.81/cord), a 15.76% increase. Our reporters attributed the northeast region price boost to new mill demand from the Huber OSB mill, and the Weyerhaeuser mill at capacity operation of "500 load/day". In certain places in northeast area, pine pulpwood price was still "falling very fast, down \$2/ton (delivered)". The average price was up from \$6.02/ton to \$6.41/ton for the southeast region.

Pine chip-n-saw stumpage price increased by 4.37% from the previous two months in East Texas, to \$13.6/ton (\$35.27/cord), mostly due to the much higher prices in the northeast region. The average price for the northeast region was \$18.13/ton (\$45.46/cord), in contrast to \$13.26/ton (\$34.48/cord) for the southeast region. Compared to the same period a year ago, the price was 7.55% lower.

Pine Poles market "remains steady. Delivered price for bark poles ranges from \$80-85/ton", commented one reporter.

Hardwood sawlog market was going strong. Mixed hardwood sawlog price shot up by \$3.77/ton in East Texas, from \$14.14/ton (\$117.71/MBF) in the Jan.-Feb. period to \$17.91/ton (\$161.64/MBF) in this period. The price soared by 39.96% in the southeast region to \$19.65/ton (\$176.23) from \$17.04/ton (\$114.78/MBF). In the northeast region, mixed hardwood sawlog price went up by \$2.6/ton, a 18.19% increase. Grade hardwood sawlog averaged \$50.15/ton (\$350.9/MBF).

Hardwood pulpwood stumpage price moved 10% lower than the previous two-month period, to \$5.38/ton (\$15.07/cord).

## TEXAS TIMBER PRICES FOR PROPERTY TAX APPRAISAL

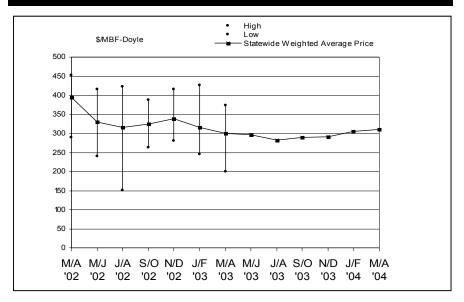
Statewide Simple Average of Unweighted and Weighted Stumpage Prices

		1999	2000	2001	2002	2003
Large Pine Sawtimber	\$/Ton	42.01	39.29	38.33	39.23	36.21
Small Pine Sawtimber	\$/Ton	19.96	17.68	15.39	17.92	16.81
Pine Pulpwood	\$/Ton	11.26	8.26	6.15	4.65	5.89
Hardwood Sawtimber	\$/Ton	15.07	13.41	13.28	16.10	16.49
Hardwood Pulpwood	\$/Ton	9.05	9.04	9.70	4.83	5.30

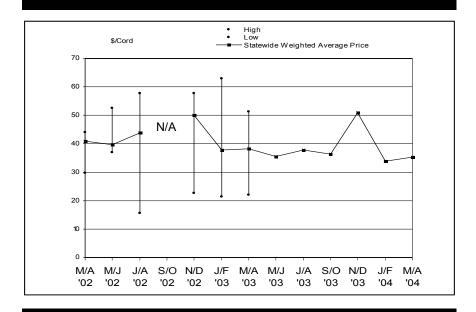
Starting from January 1, 2004, the new legislation (Senate Bill 1646 of 2003) requires stumpage prices to be in tons in the tax appraisal formula. Also, statewide average stumpage prices (vs. northeast and southeast) will also be required for the tax appraisal. Another important new change from this law is that small pine sawtimber (chip-n-saw) is recognized as a timber product.

Data Source: Texas Forest Service, February 2004

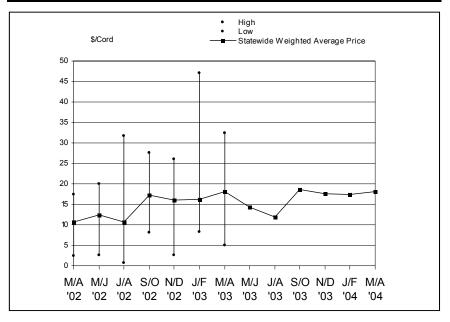
## TEXAS TIMBER PRICES FOR PROPERTY TAX APPRAISAL



### **PINE CHIP-N-SAW**



### PINE PULPWOOD



# The prices in this table do not represent market price for a specific tract of timber.

per acre, logging conditions, distance to the mill, utilization, current demand and local competition for timber, and rapidly changing timber market. Market price for any specific tract of timber may vary considerably due to variation in tract size, timber quality, species, total volume and volume

# For timber prices used for timberland property taxation, please see page 3.

# STUMPAGE PRICE TRENDS IN TEXAS

March/April 2004

16-Jul-04 Volume 22, No. 2

Product/Region	Average Pri	e Price	Averag	Average Price	Average Price	Average Price Same Period A	# of Sales	Total Volume	Total Volume
PINE			Last Period	Period	Year	Year Ago	Keported		
Sawlogs	<u>\$/Ton</u>	\$/MBF	\$/Ton	\$/MBF	<u>\$/Ton</u>	\$/MBF	ç	Ton	MBF
Southeast TX	38.21 11.33	319.68	34.70 71.36	308.28	33.40 73.60	300 53	\$ G	195,733	73,395
Oddinedal 17	1.00	240.93	1.00 2.00 4.00	202.00	15.00	200.33	3 5	100,040	14,0,1
Statewide	29.Z	77.015	50°. **	50.505 **	39.27	299.79	5 4	290,279	57,439
USTS		:		ŧ	28.06	224.45	•	¢	¢
Pulpwood	\$/Ton	\$/Cord	\$/Ton	\$/Cord	\$/Ton	\$/Cord		Ton	Cord
Northeast TX	7.86	20.81	6.79	18.31	96.9	18.66	151	218,392	82,520
Southeast TX	6.41	17.23	6.02	16.24	6.10	16.49	83	56,450	20,981
Statewide*	7.56	20.09	6.43	17.35	6.75	18.15	234	274,842	103,501
USFS	*	*	* *	*	*	*	*	*	* *
Chip-N-Saw	\$/Ton	\$/Cord	\$/Ton	\$/Cord	\$/Ton	\$/Cord		Ton	Cord
Northeast TX	18.13	45.46	*	*	15.92	41.87	28	6,858	2,735
Southeast TX	13.26	34.48	13.03	33.89	14.58	37.91	4	92,319	35,505
Statewide*	13.60	35.27	13.03	33.89	14.71	38.31	69	99,177	38,240
HAKDWOOD									
Mixed Sawlogs	\$/Ton	\$/MBF	\$/Ton	\$/MBF	\$/Ton	\$/MBF		Ton	MBF
Northeast TX	16.89	153.02	14.29	122.65	15.32	150.60	157	14,742	1,628
Southeast TX	19.65	176.23	14.04	114.78	*	*	124	8,624	961
Statewide*	17.91	161.64	14.14	117.71	15.33	148.21	281	23,366	2,589
USFS	*	*	*	*	8.33	74.99	*	*	*
Grade Sawlogs	\$/Ton	\$/MBF	\$/Ton	\$/MBF	\$/Ton	\$/MBF		Ton	MBF
Northeast TX	50.15	350.90	*	*	*	*	10	4,979	712
Pulpwood	\$/Ton	\$/Cord	\$/Ton	\$/Cord	\$/Ton	\$/Cord		Ton	Cord
Northeast TX	5.37	15.04	6.35	17.96	6.41	18.18	28	15.348	5.482
Southeast TX	*	* *	* *	*	*	*	* *	*	*
Statewide*	5.38	15.07	5.98	16.95	5.06	14.13	30	33,185	11,852
USFS	*	*	*	*	* *	* *	*	*	*

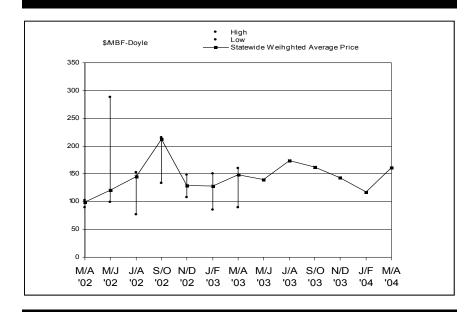
<sup>1.</sup> Stumpage price statistics included gatewood sales. Stumpage prices from the gatewood sales were estimated by substracting cut and haul costs, other expenses and profits if any provided by the reporters.

Price is calculated from a specific conversion factor reported for each sale if available; otherwise, the average conversion factors listed on page 8 are used. MBF = Thousand Board Feet. The DOYLE LOG SCALE is used for board foot measurements. ۲

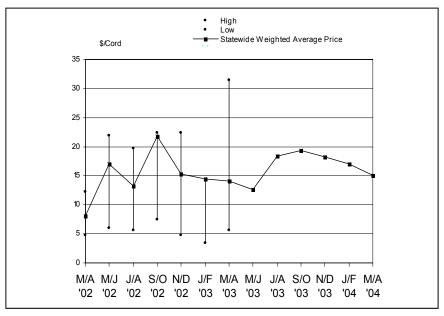
<sup>\*</sup> Statewide data excludes U.S. Forest Service sales.

<sup>\*\*</sup> Insufficient sales to report price statistics (less than three reported sales).

### **HARDWOOD SAWTIMBER**

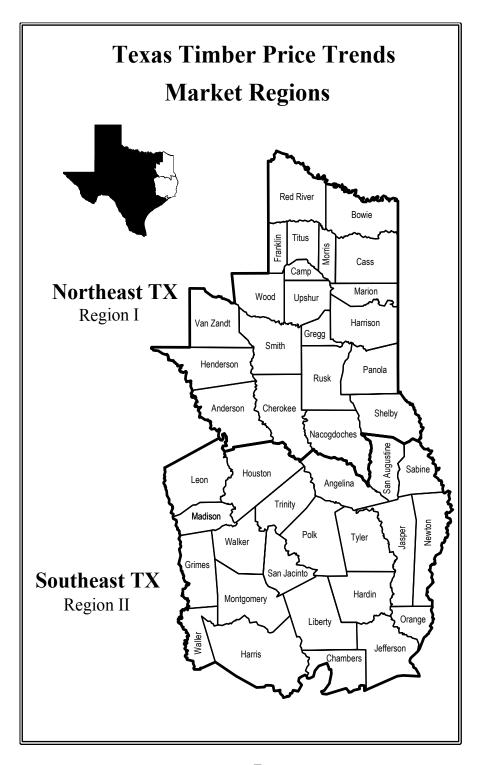


### HARDWOOD PULPWOOD



# TEXAS ANNUAL STATEWIDE AVERAGE STUMPAGE PRICES

Vann		Pine			Hardwood		
Year	Sawlog	Chip-N-Saw	Pulpwood	Sawlog	Pulpwood		
	\$/MBF-Doyle	\$/Cord	\$/Cord	\$/MBF-Doyle	\$/Cord		
1984	170.53	30.85	23.48	54.61	4.03		
1985	129.87	28.35	18.46	54.79	5.13		
1986	127.45	23.68	14.53	46.16	4.18		
1987	142.59	22.53	15.28	55.46	6.78		
1988	152.31	24.88	16.33	64.93	6.59		
1989	156.32	26.25	18.45	69.48	9.27		
1990	163.34	30.12	22.17	62.20	6.03		
1991	189.33	29.71	22.59	53.83	9.09		
1992	252.26	39.39	27.98	67.04	10.10		
1993	283.80	39.46	26.89	80.67	12.76		
1994	358.03	47.81	22.75	93.77	15.57		
1995	438.36	62.96	27.26	105.17	28.65		
1996	395.46	59.18	25.25	88.28	10.78		
1997	441.75	73.39	28.61	132.20	25.20		
1998	414.51	76.40	37.01	138.75	14.41		
1999	382.86	68.44	28.95	139.44	12.24		
2000	376.57	57.69	19.20	120.88	7.97		
2001	325.14	42.06	12.94	120.32	15.11		
2002	334.86	41.92	12.33	156.97	15.67		
2003	289.30	41.90	14.90	157.81	15.85		
2004.1	305.03	33.89	17.35	117.71	16.95		
2004.2	310.77	35.27	20.09	161.64	15.07		



### **VOLUME CONVERSION FACTORS**

A specific conversion factor for each sale reported by the reporters is used for price calculations when available; otherwise, the following average conversion factors are used:

**Sawlogs** MBF-International-1/4" X 0.74 = MBF-Doyle

MBF-Scribner X 0.78 = MBF-Doyle

MBF-USFS Scribner X 0.814 = MBF-Doyle

Pine - 8 Tons = 1 MBF-Doyle

Hardwood - 9 Tons = 1 MBF-Doyle

Pine Chip-N-Saw: 1 Cord = 2.625 tons

**Pulpwood** Pine - 2.7 Tons = 1 Cord

Hardwood - 2.8 Tons = 1 Cord Pine - 81 Cubic Feet = 1 Cord

Hardwood - 80 Cubic Feet = 1 Cord

### SUBSCRIPTION INFORMATION

Texas Timber Price Trends is a publication of the Texas Forest Service and is available at \$2 per copy from your local TFS office, or through an annual mail subscription of \$10 per year. To subscribe, please send your request and check or money order (payable to "Texas Forest Service") to:

Attn: Texas Timber Price Trends Texas Forest Service 301 Tarrow Suite 364 College Station, TX 77840-7896

This publication is also available *free of charge* on the Texas Forest Service website:

http://teaxasforestservice.tamu.edu/forest/economics/default.asp

### WANT TO BE A REPORTER?

If you are active in the East Texas timber market, please consider becoming a cooperating price reporter. You'll receive report forms bi-monthly with a self-return envelope. In addition, you'll receive a complimentary subscription to the report in exchange for your price information. To sign up, contact the Texas Forest Service at the above address.