TEXAS TIMBER PRICE TRENDS

Market Overview*

U.S housing starts declined in May and June suggesting that the housing market was still struggling to rebound. The largest decline was in the South where the housing starts were the lowest since July 2012. Volatility in the multifamily sector and shortage of labor were cited as factors behind this drop. Hardwood stumpage prices increased in Texas.

Statewide pine sawlog prices averaged \$25.91 per ton, down 4% from last period and up 14% from the price a year ago. Average pine sawlog price was \$24.56 per ton in Northeast Texas and \$26.22 per ton in Southeast Texas.

The statewide average pine pulpwood price was \$8.52 per ton. This was up 11% from last period and up 27% from the price a year ago. In Northeast Texas, the average pine pulpwood price was \$7.00 per ton. It was \$8.95 per ton in Southeast Texas.

Small diameter pine sawlogs (CNS) averaged \$12.23 per ton statewide, up 1% from last period. It was up 8% from the price a year ago.

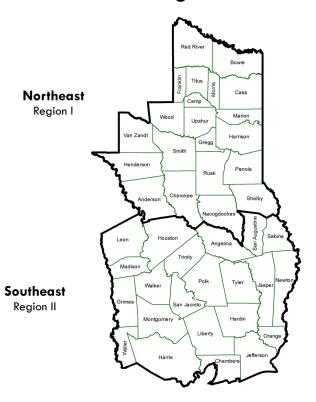
The average hardwood sawlog price was \$36.24 per ton, 16% higher than last period and 27% higher than the price reported a year ago.

The average hardwood pulpwood price was

\$11.99 per ton, 13% higher than last period. The price this period was 32% higher than the price for the same period last year. In Northeast Texas, the average price was \$14.76 per ton. It was \$9.74 per ton in Southeast Texas.

*The average prices reported here represent statewide volumes of 94,871 tons of pine sawlogs, 380,325 tons of pine pulpwood, 65,409 tons of pine CNS, 6,463 tons of mixed hardwood sawlogs, and 20,123 tons of hardwood pulpwood during May/June 2014.

Texas Timber Price Trends Market Regions





Stumpage Prices in Texas

Product /Region	Average Price		Last Period			Year Ago			Report
PINE									
Sawlogs	\$/Ton	\$/MBF	\$/Ton	\$/MBF	Chg	\$/Ton	\$/MBF	Chg	Number
Northeast TX	\$24.56	\$205.06	\$28.07	\$217.45	-14% 👃	\$26.69	\$213.50	-9% ↓	15
Southeast TX	\$26.22	\$204.76	\$26.47	\$211.77	-1% ↓	\$20.83	\$166.68	21% ↑	20
Statewide	\$25.91	\$204.81	\$26.84	\$213.12	-4% ↓	\$22.16	\$177.27	14% ↑	35
USFS	**	**	**	**	**	**	**	**	**
Pulpwood	\$/Ton	\$/Cord	\$/Ton	\$/Cord	Chg	\$/Ton	\$/Cord	Chg	Number
Northeast TX	\$7.00	\$18.89	\$7.27	\$19.63	-4% ↓	\$6.20	\$16.75	11% ↑	27
Southeast TX	\$8.95	\$24.15	\$7.68	\$20.73	14% ↑	\$6.17	\$16.65	31% ↑	35
Statewide	\$8.52	\$22.99	\$7.56	\$20.41	11% ↑	\$6.18	\$16.68	27% ↑	62
USFS	**	**	**	**	**	**	**	**	**
Chip-N-Saw	\$/Ton	\$/Cord	\$/Ton	\$/Cord	Chg	\$/Ton	\$/Cord	Chg	Number
Northeast TX	**	**	**	**	**	**	**	**	
Southeast TX	\$12.23	\$33.03	\$12.16	\$32.84	1% ↑	\$11.24	\$30.35	8% ↑	14
Statewide	\$12.23	\$33.03	\$12.15	\$32.79	1% ↑	\$11.22	\$30.30	8% ↑	14
HARDWOOD									
Mixed Sawlogs	\$/Ton	\$/MBF	\$/Ton	\$/MBF	Chg	\$/Ton	\$/MBF	Chg	Number
Northeast TX	\$30.50	\$274.50	\$30.19	\$271.73	1% ↑	\$23.59	\$212.35	23% ↑	3
Southeast TX	\$40.34	\$363.07	\$31.13	\$280.14	23% ↑	\$35.79	\$322.15	11% ↑	5
Statewide	\$36.24	\$326.12	\$30.30	\$272.73	16% ↑	\$26.37	\$237.37	27% ↑	8
USFS	**	**	**	**	**	**	**	**	**
Pulpwood	\$/Ton	\$/Cord	\$/Ton	\$/Cord	Chg	\$/Ton	\$/Cord	Chg	Number
Northeast TX	\$14.76	\$41.34	\$11.95	\$33.47	19% ↑	\$9.16	\$25.66	38% ↑	5
Southeast TX	\$9.74	\$27.28	\$6.77	\$18.96	30% ↑	\$8.02	\$22.46	18% ↑	13
Statewide	\$11.99	\$33.56	\$10.38	\$29.07	13% ↑	\$8.12	\$22.74	32% ↑	18
USFS	**	**	**	**	**	**	**	**	**

^{1.} Stumpage price statistics include gatewood sales. Stumpage prices for gatewood sales are estimated by subtracting cut-and-haul costs, other expenses, and profits provided by reporter.

^{2.} Price is calculated from a specific conversion factor reported for each sale if available; otherwise, the average conversion factors listed on page 4 are used. MBF = Thousand Board Feet. The DOYLE LOG SCALE is used for board foot measurements.

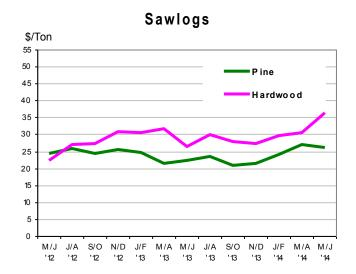
^{3.} Statewide data excludes U.S. Forest Service sales.

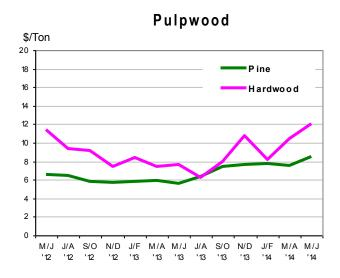
^{4. **} indicates insufficient sales to report price statistics (less than three sales).

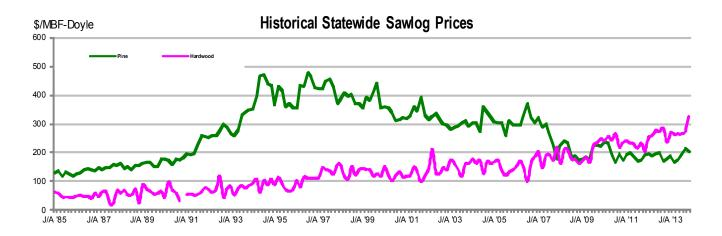
^{5.} Prices listed for previous periods may differ from previously published values because additional data have been received.

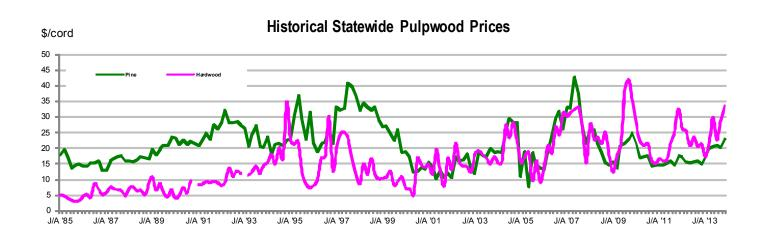
^{6.} Price change in percentage is calculated based on price in ton.

^{7.} Extreme outliers from reported data are detected and filtered out based on statistical methods.









Note: A gap in the chart means less than 3 sales were reported and no price statistics were compiled. For chart data, please go to https://tfsweb.tamu.edu/main/article.aspx?id=145



Texas Timber Price Trends is a bimonthly publication reporting average prices paid for standing timber in Texas.

This report is intended only as a guide to general price levels. Individuals inter-

ested in buying and selling timber can use this report to monitor market trends and get a general idea of what timber is worth. However, it should not be used to judge the fair market value of a specific timber sale, which may vary considerably due to many factors.

HOW ARE AVERAGE PRICES CALCULATED?

Data published in this report are from actual timber sales as reported by as many as 60 cooperators active in the East Texas timber market. Reporters include forest product companies, logging contractors, consulting foresters, family forest landowners, financial institutions, and federal agencies.

The prices are volume weighted average prices. The price per ton for each product category is as reported or using a specific conversion factor provided by the reporters. When a specific conversion factor for each sale is not available, an average conversion factor listed here is used instead.

VOLUME CONVERSION FACTORS

Sawlogs & Chip-N-Saw
Pine— 8 tons=1 MBF-Doyle
Pine CNS— 2.7 tons= 1 Cord
Hardwood— 9 tons= 1 MBF-Doyle

Pulpwood

Pine— 2.7 tons=1 Cord Hardwood— 2.8 tons= 1 Cord

This publication is also available on the Texas A&M Forest Service website at:

http://tfsweb.tamu.edu/main/article.aspx?id=145

WANT TO BE A REPORTER?

If you are active in the East Texas timber market, please consider becoming a cooperating price reporter. You will receive report forms bi-monthly with a self-return envelope. In addition, you will receive a hard copy of the report in exchange for your price information.