TEXAS TIMBER PRICE TRENDS

Market Overview*

Since the expiration of the U.S.-Canada Softwood Lumber Agreement in October 2015, Canadian softwood lumber exports to the U.S. have risen dramatically. U.S. log and lumber exports are also up substantially from a year ago. While the U.S. economy continues improving and housing starts surged to a nineyear high in October, sawlog markets in Texas, on average, trended slightly downward. Reporters noted that mills in Texas remained full most of the time.

Statewide pine sawlog prices averaged \$24.34 per ton, down 8% from last period and down 19% from the price a year ago. Average pine sawlog price was \$23.95 per ton in Northeast Texas and \$26.97 per ton in Southeast Texas.

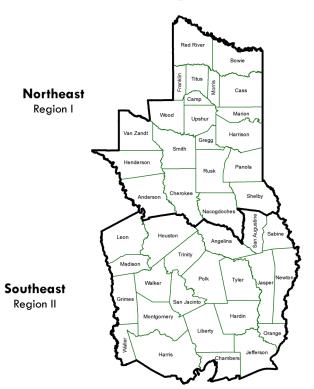
The statewide average pine pulpwood price was \$9.14 per ton. This was up 8% from last period and remained roughly the same level from a year ago. In Northeast Texas, the average pine pulpwood price was \$9.74 per ton. It was \$7.99 per ton in Southeast Texas.

Small diameter pine sawlogs (CNS) averaged \$14.13 per ton statewide, up 35% from last period. It was up 11% from the price a year ago.

The statewide average mixed hardwood sawlog price was \$38.08 per ton, down 2% from last period and down 5% from the price a year ago. The statewide average hardwood pulpwood price was \$10.48 per ton, just about equal to the price from last period. It was down 30% from the price a year ago.

*The average prices reported here represent statewide volumes of 56,540 tons of pine sawlogs, 258,344 tons of pine pulpwood, 4,402 tons of pine CNS, 8,212 tons of mixed hardwood sawlogs, and 25,387 tons of hardwood pulpwood during September/October 2016.

Texas Timber Price Trends Market Regions





Page 2

TEXAS TIMBER PRICE TRENDS September/October 2016

Stumpage Prices in Texas

	orampage i nees									_
Product /Region	Averag	e Price	I	ast Period				Year Ago		Report
PINE										
Sawlogs	\$/Ton	\$/MBF	\$/Ton	\$/MBF	Chg		\$/Ton	\$/MBF	Chg	Number
Northeast TX	\$23.95	\$206.86	\$24.14	\$193.09	-1%	Ļ	\$28.78	\$230.23	-17% ↓	37
Southeast TX	\$26.97	\$215.09	\$27.31	\$204.36	-1%	↓	\$31.13	\$249.01	-13% 👃	12
Statewide	\$24.34	\$207.99	\$26.38	\$201.22	-8%	↓	\$30.14	\$241.16	-19% 👃	49
USFS	**	**	**	**	**		**	**	**	**
Pulpwood	\$/Ton	\$/Cord	\$/Ton	\$/Cord	Chg		\$/Ton	\$/Cord	Chg	Number
Northeast TX	\$9.74	\$26.14	\$8.86	\$23.93	10%	1	\$8.92	\$24.03	9% ↑	62
Southeast TX	\$7.99	\$21.58	\$8.37	\$22.60	-5%	Ļ	\$9.30	\$25.11	-14% 👃	30
Statewide	\$9.14	\$24.60	\$8.50	\$22.96	8%	↑	\$9.18	\$24.76	0%	92
USFS	**	**	**	**	**		**	**	**	**
Chip-N-Saw	\$/Ton	\$/Cord	\$/Ton	\$/Cord	Chg		\$/Ton	\$/Cord	Chg	Number
Northeast TX	\$15.19	\$41.00	\$13.54	\$36.56	12%	1	\$14.12	\$38.12	8% ↑	3
Southeast TX	\$12.00	\$32.39	\$10.45	\$28.22	15%	↑	\$12.62	\$34.08	-5% \downarrow	7
Statewide	\$14.13	\$38.16	\$10.46	\$28.24	35%	↑	\$12.68	\$34.24	11% ↑	10
HARDWOOD										
Mixed Sawlogs	\$/Ton	\$/MBF	\$/Ton	\$/MBF	Chg		\$/Ton	\$/MBF	Chg	Number
Northeast TX	\$38.09	\$370.58	\$38.75	\$368.18	-2%	↓	\$38.81	\$361.25	-2% \downarrow	14
Southeast TX	**	**	\$40.69	\$366.18	**		\$48.75	\$438.79	**	**
Statewide	\$38.08	\$370.12	\$38.91	\$368.01	-2%	Ļ	\$40.20	\$372.43	-5% \downarrow	16
USFS	**	**	**	**	**		**	**	**	**
Pulpwood	\$/Ton	\$/Cord	\$/Ton	\$/Cord	Chg		\$/Ton	\$/Cord	Chg	Number
Northeast TX	\$10.43	\$29.31	\$8.85	\$24.77	18%	1	\$14.59	\$40.86	-29% \downarrow	16
Southeast TX	\$11.51	\$32.23	\$12.39	\$34.70	-7%	↓	\$15.72	\$44.01	-27% \downarrow	10
Statewide	\$10.48	\$29.44	\$10.45	\$29.25	0%		\$15.05	\$42.15	-30% \downarrow	26
USFS	**	**	**	**	**		**	**	**	**

1. Stumpage price statistics include gatewood sales. Stumpage prices for gatewood sales are estimated by subtracting cut-and-haul costs, other expenses, and profits provided by reporter.

2. Price is calculated from a specific conversion factor reported for each sale if available; otherwise, the average conversion factors listed on page 4 are used. MBF = Thousand Board Feet. The DOYLE LOG SCALE is used for board foot measurements.

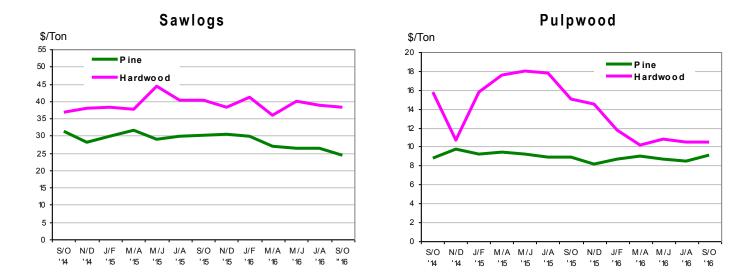
3. Statewide data excludes U.S. Forest Service sales.

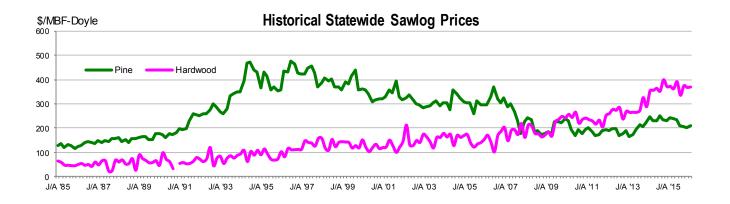
4. ** indicates insufficient sales to report price statistics (less than three sales).

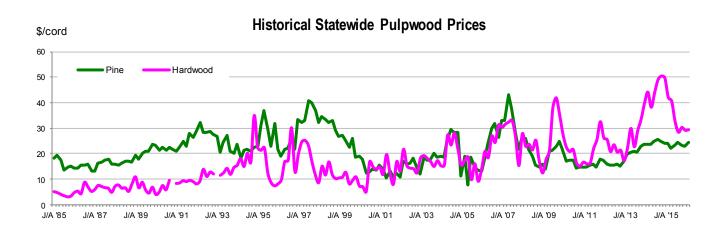
5. Prices listed for previous periods may differ from previously published values because additional data have been received.

6. Price changes are calculated based on price in ton.

7. Extreme outliers from reported data are detected and filtered out based on statistical methods.







Note: A gap in the chart means less than 3 sales were reported and no price statistics were compiled. For chart data, please go to <u>http://tfsweb.tamu.edu/timberpricetrends/</u> Page 3

TEXAS TIMBER PRICE TRENDS



Texas Timber Price Trends is a bimonthly publication reporting average prices paid for standing timber in Texas. This report is intended only as a guide to general price levels. Individuals inter-

ested in buying and selling timber can use this report to monitor market trends and get a general idea of what timber is worth. However, it should not be used to judge the fair market value of a specific timber sale, which may vary considerably due to many factors.

HOW ARE AVERAGE PRICES CALCULATED?

Data published in this report are from actual timber sales as reported by as many as 60 cooperators active in the East Texas timber market. Reporters include forest product companies, logging contractors, consulting foresters, family forest landowners, financial institutions, and federal agencies.

The prices are volume weighted average prices. The price per ton for each product category is as reported or using a specific conversion factor provided by the reporters. When a specific conversion factor for each sale is not available, an average conversion factor listed here is used instead.

VOLUME CONVERSION FACTORS

Sawlogs & Chip-N-Saw Pine— 8 tons=1 MBF-Doyle Pine CNS— 2.7 tons= 1 Cord Hardwood— 9 tons= 1 MBF-Doyle

Pulpwood Pine— 2.7 tons=1 Cord

Hardwood— 2.8 tons= 1 Cord

This publication is also available on the Texas A&M Forest Service website at:

http://tfsweb.tamu.edu/timberpricetrends/

WANT TO BE A REPORTER?

If you are active in the East Texas timber market, please consider becoming a cooperating price reporter. You will receive report forms bi-monthly with a self-return envelope. In addition, you will receive a hard copy of the report in exchange for your price information.