TEXAS TIMBER PRICE TRENDS

Market Overview*

Single-family housing starts and building permits surged in August indicating a sustained U.S. housing market recovery. Starts for volatile multi-family housings, however, edged down after an impressive upward jump in July. Higher mortgage rates have affected affordability for some buyers and slowed the pace of home sales. A reporter noted that the logging force was spread out across the region and wood-flow was moderate in East Texas.

Statewide pine sawlog prices averaged \$23.53 per ton, up 6% from last period but 11% below the price a year ago. In Northeast Texas, average pine sawlog price was \$22.86 per ton and it was \$23.66 per ton in Southeast Texas.

The statewide average pine pulpwood price increased to \$6.31 per ton. This was up 11% from last period and down 9% from the price a year ago. In Northeast Texas, the average pine pulpwood price was \$5.11 per ton. It was \$6.53 per ton in Southeast Texas.

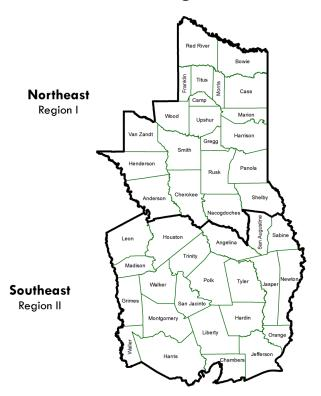
Small diameter pine sawlogs (CNS) averaged \$12.09 per ton statewide, up 7% from last period. It was up 19% from the price a year ago.

The average hardwood sawlog price was \$29.91 per ton, 12% higher than last period and 11% higher than the price reported a year ago.

The average hardwood pulpwood price was \$6.20 per ton, 23% less than last period. The price this period was 38% less than the price observed for the same period last year. In Northeast Texas, the average price was \$8.62 per ton. It was \$5.28 per ton in Southeast Texas.

*The average prices reported here represent statewide volumes of 124,953 tons of pine sawlogs, 374,930 tons of pine pulpwood, 47,206 tons of pine CNS, 7,680 tons of mixed hardwood sawlogs, and 50,111 tons of hardwood pulpwood during July/August 2013.

Texas Timber Price Trends Market Regions





Stumpage Prices in Texas

Product /Region	Average Price		Last Period				Year Ago				Report
PINE						_					
Sawlogs	\$/Ton	\$/MBF	\$/Ton	\$/MBF	Chg		\$/Ton	\$/MBF	Chg		Number
Northeast TX	\$22.86	\$182.89	\$26.69	\$213.50	-17%	↓	\$28.94	\$216.82	-27%	\downarrow	25
Southeast TX	\$23.66	\$189.26	\$20.83	\$166.68	12%	1	\$23.70	\$181.15	0%	\downarrow	16
Statewide	\$23.53	\$188.22	\$22.16	\$177.27	6%	1	\$26.08	\$197.53	-11%	\downarrow	41
USFS	**	**	**	**	**		**	**	**		**
Pulpwood	\$/Ton	\$/Cord	\$/Ton	\$/Cord	Chg		\$/Ton	\$/Cord	Chg		Number
Northeast TX	\$5.11	\$13.80	\$6.24	\$16.84	-22%	↓	\$5.98	\$16.14	-17%	↓	24
Southeast TX	\$6.53	\$17.64	\$5.37	\$14.50	18%	1	\$7.43	\$20.05	-14%	↓	44
Statewide	\$6.31	\$17.03	\$5.59	\$15.09	11%	1	\$6.88	\$18.58	-9%	↓	68
USFS	**	**	**	**	**		**	**	**		**
Chip-N-Saw	\$/Ton	\$/Cord	\$/Ton	\$/Cord	Chg		\$/Ton	\$/Cord	Chg		Number
Northeast TX	**	**	**	**	**		**	**	**		**
Southeast TX	\$12.11	\$32.68	\$11.24	\$30.35	7%	1	\$9.81	\$26.48	19%	1	11
Statewide	\$12.09	\$32.65	\$11.22	\$30.30	7%	1	\$9.84	\$26.56	19%	1	12
HARDWOOD											
Mixed Sawlogs	\$/Ton	\$/MBF	\$/Ton	\$/MBF	Chg		\$/Ton	\$/MBF	Chg		Number
Northeast TX	\$26.64	\$239.72	\$23.59	\$212.35	11%	1	\$22.85	\$223.43	14%	1	11
Southeast TX	**	**	**	**	**				**		**
Statewide	\$29.91	\$269.21	\$26.37	\$237.37	12%	1	\$26.75	\$250.12	11%	1	13
USFS	**	**	**	**	**		**	**	**		**
Pulpwood	\$/Ton	\$/Cord	\$/Ton	\$/Cord	Chg		\$/Ton	\$/Cord	Chg		Number
Northeast TX	\$8.62	\$24.14	\$9.16	\$25.66	-6%	↓	\$9.75	\$27.57	-13%	V	7
Southeast TX	\$5.28	\$14.79	\$6.59	\$18.45	-25%	↓	\$8.33	\$23.32	-58%	V	11
Statewide	\$6.20	\$17.36	\$7.65	\$21.42	-23%	↓	\$8.54	\$23.94	-38%	V	18
USFS	**	**	**	**	**		**	**	**		**

1. Stumpage price statistics include gatewood sales. Stumpage prices for gatewood sales are estimated by subtracting cut-and-haul costs, other expenses, and profits provided by reporter.

 Price is calculated from a specific conversion factor reported for each sale if available; otherwise, the average conversion factors listed on page 4 are used. MBF = Thousand Board Feet. The DOYLE LOG SCALE is used for board foot measurements.

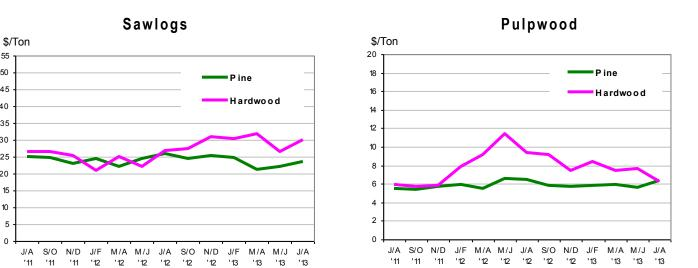
3. Statewide data excludes U.S. Forest Service sales.

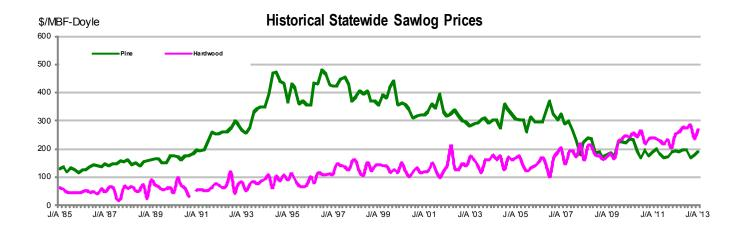
- 4. ** indicates insufficient sales to report price statistics (less than three sales).
- 5. Prices listed for previous periods may differ from previously published values because additional data have been received.

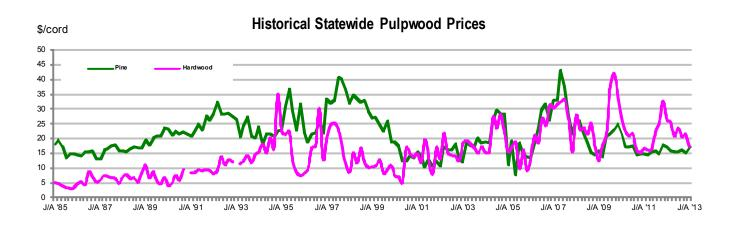
6. Price change in percentage is calculated based on price in ton.

7. Extreme outliers from reported data are detected and filtered out based on statistical methods.

8. Price changes are calculated based on price in ton







Note: A gap in the chart means less than 3 sales were reported and no price statistics were compiled. For chart data, please go to http://tfsweb.tamu.edu/main/article.aspx?id=145

Texas Timber Price Trends

July/August 2013



Texas Timber Price Trends is a bimonthly publication reporting average prices paid for standing timber in Texas. This report is intended only as a guide to general price levels. Individuals inter-

ested in buying and selling timber can use this report to monitor market trends and get a general idea of what timber is worth. However, it should not be used to judge the fair market value of a specific timber sale, which may vary considerably due to many factors.

HOW ARE AVERAGE PRICES CALCULATED?

Data published in this report are from actual timber sales as reported by as many as 60 cooperators active in the East Texas timber market. Reporters include forest product companies, logging contractors, consulting foresters, family forest landowners, financial institutions, and federal agencies.

The prices are volume weighted average prices. The price per ton for each product category is as reported or using a specific conversion factor provided by the reporters. When a specific conversion factor for each sale is not available, an average conversion factor listed here is used instead.

VOLUME CONVERSION FACTORS

Sawlogs & Chip-N-Saw

Pine— 8 tons=1 MBF-Doyle Pine CNS— 2.7 tons= 1 Cord Hardwood— 9 tons= 1 MBF-Doyle

Pulpwood

Pine— 2.7 tons=1 Cord Hardwood— 2.8 tons= 1 Cord

This publication is also available on the Texas A&M Forest Service website at:

http://tfsweb.tamu.edu/main/article.aspx?id=145

WANT TO BE A REPORTER?

If you are active in the East Texas timber market, please consider becoming a cooperating price reporter. You will receive report forms bi-monthly with a self-return envelope. In addition, you will receive a hard copy of the report in exchange for your price information.