TEXAS TIMBER PRICE TRENDS

Market Overview*

Timber markets remained slow during March/April 2009 as the U.S. housing market continued to languish and the pulp and paper markets suffered weak demand due to the global economic downturn.

Statewide pine sawlog prices averaged \$24.72 per ton, roughly the same as the last period, but a 20 percent decrease from one year ago. In Northeast Texas, the average pine sawlog price was \$26.87 per ton and the average price was \$24.03 per ton in Southeast Texas.

The Average pine pulpwood price declined 19 percent — or \$1.37 — from the last period, dropping to \$5.68 per ton statewide. This was the lowest average pine pulpwood price since July/August 2006.

Small diameter pine sawlog (CNS) prices averaged \$12.66 per ton statewide, down \$3.55 per ton or 22 percent from the last period.

The average hardwood sawlog price was \$21.12 per ton in East Texas. The price was \$21.05 per ton in Northeast Texas.

Statewide hardwood pulpwood prices averaged \$9.03 per ton, a 17 percent increase from the last period but roughly the same as this same period one year ago.

*The average prices reported here represent statewide transactions of 187,584 tons of pine sawlogs, 270,055 tons of pine pulpwood, 91,038 tons of pine CNS, 11,486 tons of hardwood sawlogs, and 56,084 tons of hardwood pulpwood during March/April 2009.

Texas Timber Price Trends Market Regions

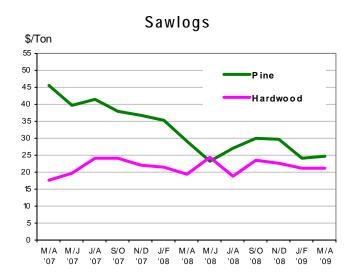


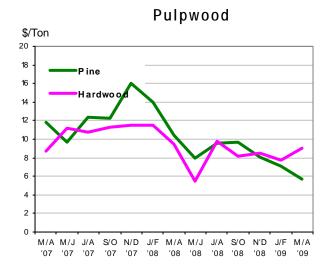


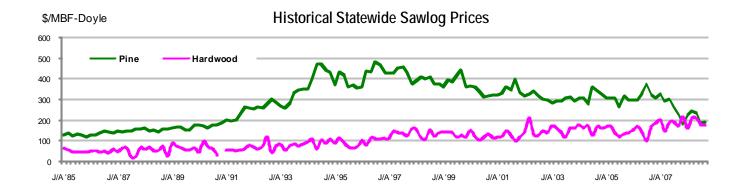
Stumpage Prices in Texas

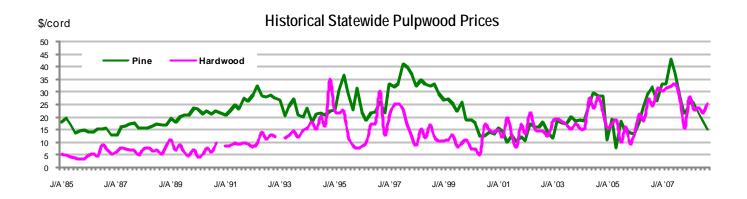
Product /Region	Average Price		Last Period				Year Ago			Report	
PINE											
Sawlogs	\$/ton	\$/MBF	\$/ton	\$/MBF	Chg		\$/ton	\$/MBF	Chg		Number
Northeast TX	26.87	199.47	29.89	203.11	-10%	\downarrow	36.20	274.91	-26%	V	40
Southeast TX	24.03	184.75	23.17	180.70	4%	\uparrow	28.54	226.35	-16%	\downarrow	29
Statewide	24.72	188.44	24.25	184.73	2%	\uparrow	30.82	241.28	-20%	\downarrow	69
USFS	20.17	161.39	13.05	104.44	55%	1	24.19	193.50	-17%	\downarrow	5
Pulpwood	\$/ton	\$/cord	\$/ton	\$/cord	Chg		\$/ton	\$/cord	Chg		Number
Northeast TX	5.20	13.86	7.58	20.17	-31%	\downarrow	11.00	29.57	-53%	\downarrow	36
Southeast TX	5.85	15.79	6.86	18.52	-15%	\downarrow	10.18	27.48	-43%	\downarrow	40
Statewide	5.68	15.30	7.05	18.95	-19%	\downarrow	10.49	28.27	-46%	\downarrow	76
USFS	**	**	**	**	**		9.08	24.52	**		**
Chip-N-Saw	\$/ton	\$/cord	\$/ton	\$/cord	Chg		\$/ton	\$/cord	Chg		Number
Northeast TX	19.84	53.57	13.36	36.08	49%	\uparrow	15.65	42.25	27%	\uparrow	4
Southeast TX	12.37	33.39	16.22	43.80	-24%	\downarrow	14.87	40.14	-17%	\downarrow	14
Statewide	12.66	34.19	16.21	43.76	-22%	\downarrow	14.88	40.19	-15%	\downarrow	18
HARDWOOD											
Mixed Sawlogs	\$/ton	\$/MBF	\$/ton	\$/MBF	Chg		\$/ton	\$/MBF	Chg		Number
Northeast TX	21.05	175.76	18.53	146.90	14%	\uparrow	16.94	153.43	24%	\uparrow	43
Southeast TX	**	**	24.87	223.84	**		27.83	241.04	**		**
Statewide	21.12	176.47	21.28	177.92	-1%	\downarrow	19.16	171.93	10%	\uparrow	44
USFS	**	**	**	**	**		**	**	**		**
Pulpwood	\$/ton	\$/cord	\$/ton	\$/cord	Chg		\$/ton	\$/cord	Chg		Number
Northeast TX	8.57	24.09	7.85	21.99	9%	\uparrow	9.67	27.15	-11%	\downarrow	31
Southeast TX	9.50	26.60	7.61	21.30	25%	\uparrow	9.31	26.10	2%	\uparrow	27
Statewide	9.03	25.33	7.71	21.58	17%	\uparrow	9.45	26.51	-4%	\downarrow	58
USFS	**	**	**	**	**		2.01	5.64	**		**

- 1. Stumpage price statistics include gatewood sales. Stumpage prices for gatewood sales are estimated by subtracting cut-and-haul costs, other expenses, and profits provided by reporter.
- 2. Price is calculated from a specific conversion factor reported for each sale if available; otherwise, the average conversion factors listed on page 4 are used. MBF = Thousand Board Feet. The DOYLE LOG SCALE is used for board foot measurements.
- 3. Statewide data excludes U.S. Forest Service sales.
- 4. ** indicates insufficient sales to report price statistics (less than three sales).
- 5. Prices listed for previous periods may differ from previously published values because additional data have been received.
- 6. Price change in percentage is calculated based on price in ton.
- 7. Extreme outliers from reported data are detected and filtered out based on statistical methods.
- 8. Price changes are calculated based on price in ton.











Texas Timber Price Trends is a bimonthly publication reporting average prices paid for standing timber in Texas. This report is intended only as a guide to general price levels. Individuals inter-

ested in buying and selling timber can use this report to monitor market trends and get a general idea of what timber is worth. However, it should not be used to judge the fair market value of a specific timber sale, which may vary considerably due to many factors.

HOW ARE AVERAGE PRICES CALCULATED?

Data published in this report are from actual timber sales as reported by as many as 60 cooperators active in the East Texas timber market. Reporters include forest product companies, logging contractors, consulting foresters, family forest landowners, financial institutions, and federal agencies.

The prices are volume weighted average prices. The price per ton for each product category is as reported or using a specific conversion factor provided by the reporters. When a specific conversion factor for each sale is not available, an average conversion factor listed here is used instead.

VOLUME CONVERSION FACTORS

Sawlogs & Chip-N-Saw

Pine— 8 tons=1 MBF-Doyle

Pine CNS— 2.7 tons= 1 Cord

Hardwood— 9 tons= 1 MBF-Doyle

Pulpwood

Pine— 2.7 tons=1 Cord

Hardwood— 2.8 tons= 1 Cord

This publication is also available on the Texas Forest Service website at:

http://txforestservice.tamu.edu/main/article.aspx?id=145

WANT TO BE A REPORTER?

If you are active in the East Texas timber market, please consider becoming a cooperating price reporter. You will receive report forms bi-monthly with a self-return envelope. In addition, you will receive a hard copy of the report in exchange for your price information.

Texas Forest Service 301 Tarrow, Suite 364 College Station, TX 77840-7896

